RESEARCH ARTICLE

OPEN ACCESS

Standard Lossless Evident Watermarking—A New Approach

Mr.K.SRIDHAR, Dr.syed abdul sattar, Dr. M Chandra Mohan

*ASST PROF IN VREC, NIZAMABAD,

**Professor&dean of academics, Royal institute of technology sciences, Chevella,R.R.Dist,

***Computer Science & Engineering, JNTUH College of Engineering Hyderabad (Autonomous)

Abstract

A novel method for authentication visible watermarking with a capability of lossless image recovery is proposed. The method is based on the use of deterministic one-to-one compound mappings of image pixel values for overlaying a variety of visible watermarks of arbitrary sizes on cover images. The compound mappings are proved to be reversible, which allows for lossless recovery of original images from watermarked images. The mappings may be adjusted to yield pixel values close to those of desired visible watermarks. Different types of visible watermarks, including opaque monochrome and translucent full color ones, are embedded as applications of the proposed generic approach. A two-fold monotonically increasing compound mapping is created and proved to yield more distinctive visible watermarks in the watermarked image. Security protection measures by parameter and mapping randomizations have also been proposed to deter attackers from illicit image recoveries. Experimental results demonstrating the effectiveness of the proposed approach are also included.

Index Terms — Lossless reversible visible watermarking, compound mapping, translucent water marking, PSNR,MSE..

I. INTRODUCTION

THE advance of computer technologies the proliferation of the Internet have made and reproduction and distribution of digital information easier than ever before. Copyright protection of intellectual properties has, therefore, become an important topic. One way for copyright protection is [1]–[7], which means digital watermarking embedding of certain specific information about the copyright holder (company logos, ownership descriptions, etc.) into the media to be protected. Digital watermarking methods for images are usually categorized into two types: invisible and visible. The first type aims to embed copyright information imperceptibly into host media such that in cases of copyright infringements, the hidden information can be retrieved to identify the ownership of the protected host. It is important for the watermarked image to be resistant to common image operations to ensure that the hidden information is still retrievable after such alterations. Methods of the second type, on the other hand, yield visible watermarks which are generally clearly visible after common image operations are applied. In addition, visible watermarks convey ownership information directly on the media and can deter attempts of copyright violations.

Embedding of watermarks, either visible or invisible, degrade the quality of the host media in general. A group of techniques, named reversible watermarking [8] 19],allow legitimate users to remove the embedded watermark and restore the original content as needed. However, not all reversible watermarking techniques guarantee lossless image recovery, which means that the recovered image is identical to the original, pixel by pixel. Lossless recovery is important in many applications where serious concerns about image quality arise. Some examples include forensics, medical image analysis, historical art imaging, or military applications. Compared with their invisible counterparts, there are relatively few mentions of lossless visible watermarking in the literature. Several lossless invisible watermarking techniques have been proposed in the past. The most common approach is to compress a portion of the original host and then embed the compressed data together with the intended payload into the host [5], [13]-[15]. Another approach is to superimpose the spreadspectrum signal of the payload on the host so that the signal is detectable and removable [3]. A third approach is to manipulate a group of pixels as a unit to embed a bit of information [16], [17]. Although one may use lossless invisible techniques to embed removable visible watermarks [11], [18], the low embedding capacities of these techniques hinder the possibility of implanting large-sized visible watermarks into host media.

As to lossless visible watermarking, the most common approach is to embed a monochrome watermark using deterministic and reversible mappings of pixel values or DCT coefficients in the watermark region [6], [9], [19]. Another approach is to rotate consecutive watermark pixels to embed a visible watermark [19]. One advantage of these approaches is that watermarks of arbitrary sizes can be embedded into any host image. However, only binary visible watermarks can be embedded using these approaches, which is too restrictive since most company logos are colorful. In this paper, a new method for lossless visible watermarking is proposed by using appropriate compound mappings that allow mapped values to be controllable. The mappings are proved to be reversible for lossless recovery of the original image. The approach is generic, leading to the possibility of embedding different types of visible watermarks into cover images. Two applications of the proposed method are demonstrated, where opaque monochrome watermarks and non uniformly translucent fullcolour ones are respectively embedded into color images. More specific compound mappings are also created and proved to be able to yield visually more distinctive visible watermarks in the watermarked image. To the best knowledge of the authors, this is the first method ever proposed for embedding removable translucent full-color watermarks which provide better advertising effects than traditional monochrome ones

II. Proposed New Approach To Lossless Visible Watermarking

In this section, we describe the proposed approach to lossless reversible visible watermarking, based on which appropriate one-to-one compound mappings can be designed for embedding different types of visible watermarks into images. The original image can be recovered losslessly from a resulting watermarked image by using the corresponding reverse mappings.

A. Reversible One-to-One Compound Mapping

First, we propose a generic one-to-one compound mapping for converting a set of numerical values P=(p1,p2...pm) to another set Q=(q1,q2...qm), such that the respective mapping from for all =1,2,....M is reversible. Here, for the copyright protection applications investigated in this study, all the value are image pixel values (gray scale or color values). The compound mapping is governed by a one-to-one function with one parameter in the following way:

$$q = f(p) = F_b^{-1}(Fa(p))$$
(1)

The compound mapping described by (1) is indeed reversible, that is, \mathbf{p} can be derived exactly from **q** using the following formula:

$$p = f^{-1}(q) = F_a^{-1}(Fb(q))$$
(2)

as proved below. Cute baby 1(Reversibility of Compound Mapping): if $q = F_b^{-1}(Fa(p))$ for any one-to-one function Fx with a parameter x, then $p = F_a^{-1}(Fb(q))$ for any value of a, b, p, and q. Proof: Substituting (1) into $F_a^{-1}(Fb(q))$, we get $F_a^{-1}(Fb(q)) = F_a^{-1}(Fb(F_b^{-1}(Fa(p))))$,

By regarding Fa(p) as a value c, the right-hand side becomes $F_a^{-1}(Fb(F_b^{-1}(c)))$, which, after Fb and F_b^{-1} are cancelled out, becomes $F_a^{-1}(c)$, but $F_a^{-1}(c) = F_a^{-1}(Fa(p))$ which is just p after Fa and F_a^{-1} are cancelled out. That is, we have proved $p = F_a^{-1}(Fb(q))$. As an example, if Fx(p) = xp+d, then $F_x^{-1}(p) = (p' - d)/x$.thus $q = F_b^{-1}(Fa(p)) = F_b^{-1}(ap + d)$ = (ap + d - d)/b = ap/bAnd so ,we have $F_a^{-1}(Fb(q)) = F_a^{-1}(b(ap/b)+d)=F_a^{-1}(ap+d)$ =[((ap+d)-d)/a]=(ap/a)=pAs expected by cute baby 1.

B. Lossless Visible Watermarking Scheme

Based on cute baby 1, we will now derive the proposed generic lossless visible watermarking scheme in the form of a class of one-to-one compound mappings, which can be used to embed a variety of visible watermarks into images. The embedding is reversible, that is, the watermark can be removed to recover the original image listlessly. For this aim, a preliminary lemma is first described as follows.

Cute baby 2 (Preference of Compound-Mapped Value): It is possible to use the compound mapping $q = F_b^{-1}(Fa(p))$ to convert a numerical value to another value close to a preferred value l.

Proof: Let Fx(p) = p - x where x is the parameter for F.then $F_x^{-1}(p') = p' + x$ also let $a = p - \epsilon$ and b = l where ϵ is a small value. Then, the compound mapping F_b^{-1} (Fa(p)) of p yield q as

$$q = F_b^{-1}(Fa(p)) = F_b^{-1}(p-a) = F_b^{-1}(\epsilon)$$

 $= \in +b = \in +1$ which means that the value q is close

to the preferred value The above lemma relies on two assumptions. The first is that is close to **p**, or equivalently, that $a = p - \epsilon$. The reason why we derive the above lemma for $a = p - \epsilon$ instead of for, is that in the reverse mapping we want to recover **P** from **q** without knowing p. which is a requirement in the applications of Reversible visible watermarking investigated in this study. Although the value of cannot be known in advance for such applications, it can usually be estimated, and we will Describe some techniques for such estimations in the sub sequent sections. The second assumption is that basic difference function = used in the above proof satisfies this requirement for most cases, there is a possible problem where the mapped value may exceed

the range of valid pixel values for some values ofFor example, when It is possible to use the standard modulo technique (i.e., taking =1) to solve this issue; however, such a technique will make far from the desired target value of which is 255. Nevertheless, we will show in Section 3 that using such a standard modulo function can still vield reasonable experimental results. Furthermore, we show in Section 5 a more sophisticated one-to-one function that is free from such a wraparound problem. By satisfying the above two requirements, the compound mapping yields a value that is close to the desired value

Theorem 1 (Lossless Reversible Visible Watermarking):

There exist one-to-one compound mappings for use to embed into a given image a visible watermark whose pixel values are close to those of a given watermark , such that the original image can be recovered from losslessly.

Proof: This is a consequence of cute baby 1 and 2 after regarding the individual pixel values in respectively as those of mentioned in cute baby 2 And it is clear by cute baby 1that the value can be recovered losslessly from the mapped value which is derived in cute baby 2. The above discussions are valid for embedding a watermark in a grayscale image. If color images are used both as the cover image and the watermark, we can apply the mappings to each of the color channels to get multiple independent results. The resulting visible watermark is the composite result of the color channels. Based on Theorem 1, the proposed generic lossless reversible visible watermarking scheme with a given image and a watermark as input is described as an algorithm as follows.

Algorithm 1: Generic Visible Watermark Embedding

Input : An image I and a watermark L.

Output : watermark image W.

Step 1:

Select a set P of pixels from I where L is to be embedded, and call P a watermarking area.

Step 2:

Denote the set of pixels corresponding to P in W by Q. **Step 3:**

For each pixel X with value p in P, denote the corresponding pixel in Q as Z and the value of the corresponding pixel Y in L as l, and conduct the following

steps

a) Apply an estimation technique to derive a to be a value close to p,using the values of the neighboring pixels of X.

b) Set b to be the value l.

c) Map p to a new value of Z to be q.

Step 4:

Set the value of each remaining pixel in W, which is outside the region P,to be equal to that of the corresponding pixel.

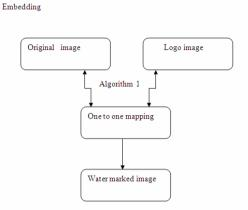


Figure.1 Generic Visible Watermark Embedding

The proposed approach is shown in figure 1. The lossless reversible visible watermarking based on appropriate one to one compound mappings can be designed for embedding lossless different types of visible watermarks into images. The original image can be recovered loss from a resulting watermarked image by using the corresponding reverse mappings.

Algorithm 2: Generic watermark Removal for Lossless

Image Recovery

Input: A Watermarked image W and a watermark L **Output:** The original image R recovered from W **Step 1:**

Select the same watermarking area Q in W as that selected in algorithm1.

STEP 2:

Set the value of each pixel in R, which is outside the region Q,to be equal to that of the corresponding pixel in W .

STEP 3:

For each pixel Z with value q in Q, denote the corresponding pixel in recovered image R as X and the value of the corresponding pixel Y in L as l, and conduct the following steps.

a) Obtain same value a as that derived in step 3a of Algorithm 1 by applying the same estimation technique Used there.

b)Set b to be the value l.

c) Restore p from q by setting $p=F^{-1}(F(q))$

d)Set the value of X to be p.

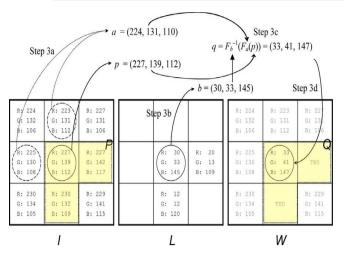


Figure. 2. Illustration of mapping the center pixel of a 3 3 image using Algorithm 1. Only the mapping of the center pixel is shown for clarity; the east and south pixels are depicted as TBD (to be determined) in .



2.1 Lossless Visible Watermarking of opaque monochrome watermarks for embedding:

Opaque monochrome watermarking image show in figure 3.As to the values of parameters a and b, we set a to be the average of the color component values of the pixels in p'.

This average value presumably is close to the value p of pixel X in P, fulfilling the condition $a=p-\epsilon$ mentioned previously. To ensure that the watermark is distinctive in W, we do not simply embed black values for pixels in watermarking area P (that is, we do not embed l=0 for P), but set l to be a value which is distinctive with respect to the pixel colors in the surrounding region P'.

2.2 Reverse one to one compound mapping for removing:

Identical parameter values can be calculated by the receiver of a watermarked image for the purpose of lossless image recovery. As an example, the process performed by Step 3 of the above algorithm for a pixel. Where the north and west pixels are used to estimate the color of the center pixel. Note that the east and south pixels are not used because these pixels are covered by the watermark and unknown to the receiver. It is important to allow as many neighbors of a pixel as possible to be known by the receiver to ensure that a good estimate can be calculated for that pixel. It is describe in Section 4

techniques for processing pixels, which can ensure that sufficiently many neighbor colors are known by a receiver for each pixel in the watermarking area. The corresponding watermark removal process for a watermarked image generated by Algorithm 1 is described as an algorithm as follows.

2.3Watermark embedding of a translucent color watermark:

The proposed algorithm for embedding a translucent color watermark is similar to Algorithm 1 and is described below. To ensure that the parameter a is close to p for each pixel, we keep track of the pixels that have been processed throughout the embedding process. The pixels outside region P need not be processed and are regarded as having been processed.

Color Watermark

Input: An Image I and a translucent watermark L **Output:** A Watermarked image W.

Step 1: Select the watermarking area P in I to be the set of pixels corresponding spatially to those in L which are nontransparent.

Step 2:

Denote the set of pixels corresponding to P in W as Q.

Step 3:

For each pixel X with value p in P, denote the corresponding pixel in Q as Z and the value of the corresponding pixel Y in L as l, and conduct the following

steps.

Step 4:

Set the value of each remaining pixel in W, which isoutside the region P,to be equal to that of the corresponding pixel in I.For Step 3a above, there are several ways to determine the color estimate of a pixel using the colors of its neighbors that have already been processed, such as simply averaging the colors of the processed 4-neighbors of the pixel, or averaging those of the processed 8-neighbors with more weights on the vertical members. We may also horizontal and use more sophisticated techniques such as edgedirected prediction for this purpose, as long as we use only processed pixels. The reason for using only processed pixels is that these pixels are the ones that a receiver can reliably recover during watermark removal. This is to ensure that the same color estimates can be computed for lossless recovery. Specifically, the value of q the first processed pixel is computed from the neighboring pixels outside the region P. Since the values of these pixels outside P are unchanged, a receiver can, therefore, reliably recover the first pixel using a reverse mapping using q and the values of neighboring pixels outside P. Each of the other unprocessed pixels is handled by using the processed pixels in a similar way.

2.4Extracting translucent color watermark:

In this paper can overlay the translucent watermark over the original image with an application package like Photoshop using the standard alpha blending operation to obtain a watermarked image, as illustrated in figure 5Such an image will be called a non recoverable watermarked image in the sequel, and will be used as benchmark in our experiments.



Fig 4: Opaque Watermarking



Fig 5:Translucent watermarking

III. Experimental Results

A series of experiments implementing the proposed methods were conducted using the Java SE platform.1 To quantitatively measure the effectiveness of the proposed method, we define a set of performance metrics here. First, the quality of a watermarked image is measured by the peak signal-to-noise ratio (PSNR) of with respect to the non recoverable watermarked image **B** in the equation 3

$$PSNR_{\frac{m}{2}} 20 \times \log_{10} \left(\frac{255}{\sqrt{1/W \times h \sum_{y=1}^{h} \sum_{x=1}^{m} [W(x,y) - B(x,y)]^2}} \right)$$
(3)

Also, the quality of a recovered image R Also, the quality of a recovered image is measured by the PSNR of R with respect to the original image in a similarway

$$\text{PSNR} \underset{R}{=} 20 \times \log_{10} \left(\frac{255}{\sqrt{1/w \times h \sum_{y=1}^{h} \sum_{x=1}^{w} [R(x,y) - I(x,y)]^2}} \right)$$

It is desired to have the value of the to beqas high as possible, so that the watermarked image can be visually as close to the benchmark image as possible. For illicit recoveries, the should be as low as possible to make the recovered image visually intolerable (e.g., very noisy). In particular, we want the region obscured by the watermark to be as noisy as possible in an illicitly recovered image. For this purpose, we introduce an additional quality metric for an illicitly recovered image that only takes into account the region covered by the watermark. Specifically, we measure the quality of the recovered image by following measure:

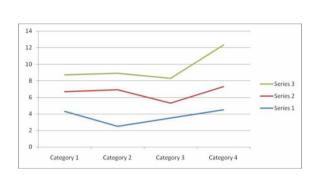
PSNR = 20 × log₁₀
$$\left(\frac{255}{\sqrt{\frac{1}{Q} \sum_{y=1}^{h} \sum_{x=1}^{w} SE_Q(x, y)}} \right)$$

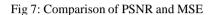
Where
 $SE_Q(x, y) = \begin{cases} [R(x, y) - I(x, y)]^2, & \text{if } (x, y) = Q \end{cases}$

$$SE_{Q}(x,y) = \begin{cases} [R(x,y)-I(x,y)]^2, & \text{if } (x,y) = 0\\ 0, & \text{if } (x,y) \neq 0 \end{cases}$$

TABLE 1 WATERMARKS PSNR THROUGH MSE USED IN EXPERIMENTS

METHODS	PSNR(d B)	MSE(dB)
(EXISTIN G METHOD) LossLess Visible	6 0 2 5	7 5
(Proposed Method 1)	6 0 2	7 6 2
Opaque Watermarking	0 5	4
(Proposed Method 2) Translucent watermarking	3 9 9	3 0 6 3





IV. Conclusions And Suggestions For Future Work

A new method for reversible visible watermarking with lossless image recovery capability has been proposed. The method uses one-to-one compound mappings that can map image pixel values to those of the desired visible watermarks. Relevant lemmas and theorems are described and proved to demonstrate the reversibility of the compound mappings for lossless reversible visible watermarking. The compound mappings allow different types of visible watermarks to be embedded, and two applications have been described for embedding opaque monochrome watermarks as well as translucent full color ones. A translucent watermark is clearly visible and visually appealing. thus more appropriate than traditional transparent binary watermarks in terms of advertising effect and copyright declaration. The two-fold monotonically increasing property of compound mappings was defined and an implementation proposed that can provably allow mapped values to always be close to the desired watermark if color estimates are accurate. Also described are parameter randomization and mapping randomization techniques, which can prevent illicit recoveries of original images without correct input kevs Experimental results have demonstrated the feasibility of the proposed method and the effectiveness of the proposed security protection measures. The growth of any organization leads to enhancements, in future the system can be enhanced according to requirements. In order to become an effective system, the developed system should provide room for improvement and enhancement. Future research may be guided to more applications of the proposed method and extensions of the method to other data types other than bitmap images, like DCT coefficients in JPEG images and MPEG videos. This paper can be further enhanced based on the future trends and strategies.

REFERENCE

[1] F. A. P. Petitcolas, R. J. Anderson, and M. G. Kuhn, "Information hiding—A survey,"

Proc. IEEE, vol. 87, no.7, pp. 1062–1078, Jul. 1999.

- [2] N. F. Johnson, Z. Duric, and S. Jajodia, Information Hiding. Steganography and Watermarking—Attacks and Countermeasures. Boston, MA: Kluwer, 2001.
- [3] I. J. Cox, J. Kilian, F. T. Leighton, and T. Shamoon, "Secure spread spectrum watermarking for multimedia," IEEE Trans. Image Process., vol. 6, no. 12, pp. 1673–1687, Jun. 1997.
- [4] M. S. Kankanhalli, Rajmohan, and K. R. Ramakrishnan, "Adaptive visible watermarking of images," in Proc. IEEE Int. Conf. Multimedia Computing and Systems, 1999, vol. 1, pp. 568–573.
- [5] Y. Hu and S.Kwong, "Wavelet domain adaptive visiblewatermarking," Electron. Lett., vol. 37, no. 20, pp.1219–1220, Sep. 2001.
- [6] S. P. Mohanty, K. R. Ramakrishnan, and M. S. Kankanhalli, "A DCT domain visible watermarking technique for images," in Proc. IEEE Int. Conf. Multimedia and Expo, Jul. 2000, vol. 2, pp. 1029–1032.
- [7] G. Braudaway, K. A. Magerlein, and F. Mintzer, "Protecting publicly available images with a visible image watermark," in Proc. SPIE Int. Conf. Electronic Imaging, Feb. 1996, vol. 2659, pp. 126–133.
- [8] Y. J. Cheng and W. H. Tsai, "A new method for copyright and integrity protection for bitmap images by removable visible watermarks and irremovable invisible watermarks," presented at the Int. Computer Symp.— Workshop on Cryptology and Information Security, Hualien, Taiwan, R.O.C., Dec. 2002.